

COInfinity

IES-0852

4 x 802.3at + 4 FE Web Smart Switch -40 to 75C, DIN-rail

Quick Installation Guide

Overview

LevelOne IES-0852 Industry Ethernet Switch provides 4 PoE ports of 10/100Base-TX plus 4 ports of 10/100Base-TX Ethernet to enable high speed network at mission-critical environment. This device is designed to be mounted on an industry standard DIN-rail, plus the clearly visible status LEDs provide simple monitoring of port link activity.

High Reliability

All components are built to withstand harsh environment applications without compromise where humidity, temperature variation and even shock vibration are concerns, including Electric & Utility, Critical Infrastructure, Transportation and Surveillance Security. This device operates under -40 to 75 Celsius (-40 to 167 Fahrenheit) temperature.

Web Management

Web-based GUI management features implementation of Portbased VLAN, IEEE802.1p QoS, Prioritised DSCP, set up Admin Password with ease. Plus, the Power over Ethernet ports can be On / Off and limits the power budget remotely.

Power over Ethernet

This switch is Power Sourcing Equipment (PSE), and it is fully complied with IEEE 802.3at PoE standard at maximum 30W power budget per port. It helps to save infrastructure wiring costs dramatically by eliminating electric wiring and less UPS needed. Also, it is compatible with IEEE802.3af standard PD devices.

IES-0852

v1.00 - 1206

Features

- Meets NEMA TS1/TS2 Environmental requirements such as temperature, shock, and vibration for traffic control equipment.
- Meets EN61000-6-2 & EN61000-6-3 EMC Generic Standard Immunity for industrial environment.
- Manageable via Web browser interface.
- Supports IEEE802.3af Power over Ethernet (PoE) Power Sourcing Equipment (PSE).
- High Power PoE design up to 30W (enhancement of IEEE802.3af PoE).
- Supports 802.3/802.3u/802.3x. Auto-negotiation: 10/100Mbps, full/half-duplex; Auto MDI/MDIX.
- 100Base-FX: Multi mode SC or ST type, Single mode SC or ST type. 100Base-BX: WDM Single mode SC type.
- Supports 1024 MAC addresses. Provides 1M bits memory buffer.
- Alarms for power and port link failure by relay output.
- PoE: Redundant 48VDC Terminal Block power inputs and 48VDC DC JACK power input for 15.4W per PoE port. Operating voltage and Max. current consumption: 1.5A @ 48VDC. Power consumption: 72W Max.
- High Power PoE: Redundant 55VDC Terminal Block power inputs and 55VDC DC JACK power input for 30W per High Power PoE port. Operating voltage and Max. current consumption: 2.3A @ 55VDC. Power consumption: 130W Max.
- -40°C to 75°C (-40°F to 167°F) operating temperature range. Tested for
- functional operation @ -40°C to 85°C (-40°F to 185°F). Web-Smart function operating temperature @ -20°C to 85°C (-4°F to 185°F).
 Supports Din-Rail, Panel, or Rack Mounting installation.

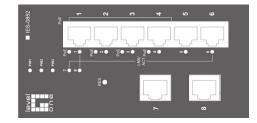
Package Contents

IES-0852

Quick Installation Guide

Note: For the user manual or utility, available at www.level1.com

LED Status



LED	Status	Description	
PW 1,2,3	Steady	Power On	
F VV 1,2,3	Off	Power Off	
10/100Base-TX or 100Base-FX/BX			
LNK/ACT	Steady	Network connection is established	
LINICACI	Flashing	Transmitting or Receiving data	
PoE	Steady	Power Device (PD) is connected	
(High Power)	Off	Power Device (PD) is disconnected	

Power Input

Terminal Block	PW1	+	48VDC, 55VDC (High Power)
		-	Power Ground
	PW2	+	48VDC, 55VDC (High Power)
		-	Power Ground
	÷	Earth Ground	
Τe	🛎 🎽 Relay Output		0.1A @ 24VDC

PW3: 48VDC, 55VDC (High Power) DC Jack Input

Web Configuration

Default

- IP address: 192.168.1.10
- User Name: admin
- Password: [Blank]

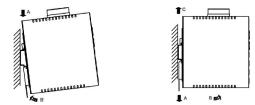


IES-0852

Page 5

DIN Rail Mount

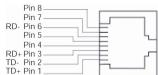
IES-0852



- Assembly: Place the switch on the DIN rail from above using the slot. Push the front of the switch toward the mounting surface until it audibly snaps into place
- Start-up: Connect the supply voltage to start up the switch via the terminal block (or DC JACK)
- Dismantling: Pull out the lower edge and then remove the switch from the DIN rail.

10/100Base-TX Connector

The following lists the pin-out of 10/100Base-TX ports.



Pin	PoE Port (1 to 4)	Standard Port (5)			
1	Output Transmit Data +	Input Receive Data +			
2	Output Transmit Data -	Input Receive Data -			
3	Input Receive Data +	Output Transmit Data +			
4	Positive (VCC+)	NC			
5	Positive (VCC+)	NC			
6	Input Receive Data -	Output Transmit Data -			
7	Negative (VCC-)	NC			
8	Negative (VCC-)	NC			

Page 4