

COInfinity

IEC-1240

10/100 Industrial Media Converter w/ 15.4W PoE PSE SC SM 40KM -10 to 60C

Quick Installation Guide

Overview

LevelOne IEC-1240 is an industrial Fast Ethernet media converter with IP30 ingress protection case. This converter is designed to be mounted on an industrial standard DIN-rail, plus the clearly visible status LEDs provide simple monitoring of port link activity.

Power over Ethernet

This converter is Power Sourcing Equipment (PSE), and it is fully complied with IEEE 802.3af PoE standard at maximum 15.4W power budget per port. It helps to save infrastructure wiring costs dramatically by eliminating electric wiring and less UPS needed.

Cost Effective

This device operates under -10 to 60 Celsius (-14 to 140 Fahrenheit) temperature that offers optimal suitability for industrial applications at low cost while maintaining all components built to withstand harsh environment applications without compromise reliability and stability.

Plug & Play

IEC-1240

This Industrial Media Converter is designed for the demanding industrial environments at businesses in need of instant connectivity with no setup or configure required, truly plug and play.

v1.00 - 1209

Page 1

Features

- Provides 1-port 10/100Base-TX plus 1-port 100Base-FX
- 100Base-FX Single-mode fibre for the link up to 40 kilometres
- IEEE802.3af PoE PSE with 15.4W power budget
- 10/100Mbps Full/Half duplex, Auto-negotiation, Auto-MDI/MDIX
- Complies with IEC61000-6-2 EMC Generic standard immunity for industrial environment
- 228K bits buffer memory
- -10°C to 60°C (-14°F to 140°F) operating temperature
- Supports DIN-rail mounting installation

Package Contents

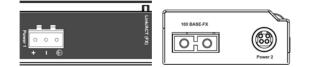
- IEC-1240
- Quick Installation Guide

LED Status



LED	Status	Description
Power 1, 2	Steady	Power On
	Off	Power Off
PoE	Steady	Power Device (PD) is connected
r o L	Off	Power Device (PD) is disconnected
	Steady	Network connection is established
Link/ACT	Flashing	Transmitting or Receiving data
	Off	No connection occurred

Power Input



Terminal Block	Power 1	+	48VDC
	(48VDC)	-	Power Ground
	Power 1	+	RTN
	(-48VDC)	-	48VDC
		Earth Ground	

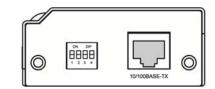
DC Jack	Power 2	48VDC
---------	---------	-------

Note

IEC-1240

Both Terminal and DC Jack power inputs can be used to power up this Industrial PoE Media Converter. Redundant power supplies function is supported.

DIP Switch



DIP	On	Off
1	Enable Force mode for TX port	Enable Auto mode for TX port
2	Force to 10Mbps on TX port	Auto 10/100Mbps on TX port
3	Half Duplex on TX port	Full Duplex on TX port
4	LFPT is enabled	LFPT is disabled

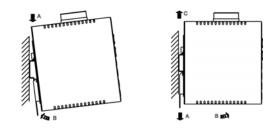
Note:

- LFPT: Link Forward Pass Through
- Disconnect the power before change the DIP switch settings

IEC-1240

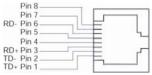
Page 5

DIN Rail Mount



- Assembly: Place the switch on the DIN rail from above using the slot. Push the front of the switch toward the mounting surface until it audibly snaps into place
- Start-up: Connect the supply voltage to start up the switch via the terminal block (or DC JACK)
- Dismantling: Pull out the lower edge and then remove the switch from the DIN rail.

10/100Base-TX Connector



Pin	Standard Port	Uplink Port
1	Output Transmit Data +	Input Receive Data +
2	Output Transmit Data -	Input Receive Data -
3	Input Receive Data +	Output Transmit Data +
4	NC	NC
5	NC	NC
6	Input Receive Data -	Output Transmit Data -
7	NC	NC
8	NC	NC

100Base-FX Connection



The Tx (transmit) port of device I is connected to the Rx (receive) port of device II, and the Rx (receive) port of device I to the Tx (transmit) port of device II.

Page 4