

CFD 400 Series N Male to N Male, 5m

H/W Version: 1

CFD 400 Series cable assemblies are manufactured from the highest performance Low Loss cable. It is the preferred cable for distances greater than 1m, and has become the "standard" for all outdoor antenna cabling.

Weatherability

CFD 400 series cables are designed for outdoor exposure incorporates the best materials for UV resistance and have life expectancy of more than 5 years.





1.N-Male Connector 2.N-Male Connector

Related Prodoucts



ANC-4110 DDC 400 Series N Male-N Male-1m

Technical Specifications

ITEM		UNIT	2.74MM
No. of Wire		P , C	1C
1) Conductor	Material	_	Copper Clad Aluminum
	Size	No./mm	1/2.74
2) Insulation	Material	_	PEF
	Thickness	mm	(NOM.) 2.2
	O.D	mm	(NOM.) 7.24
3) Binder		_	Sealed Aluminum Mylar Tape
4) Braid	Material	_	Tinned Copper Wire
Shield	Coverage	%	85%↑
5) Jacket	Material	_	PVC or PE
	O.D	mm	10.3+-0.25

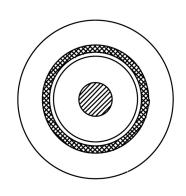
MECHANICAL PROPERTIES:

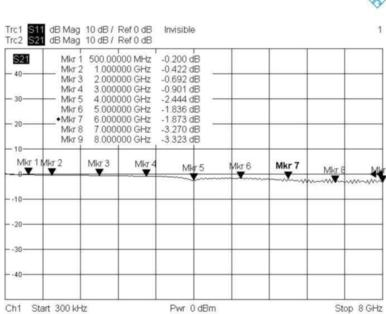
ITEM	UNIT	
Minimum Bend Radius	mm	25.4

ELECTRICAL PROPERTIES (20°C):

ITEM		UNIT			
Conductor Resistance	Ω/Km	1.67			
Impedance	Ω	(NOM.) 50			
Capacitance	PF/FT	(NOM.) 23.9			

Attenuation (nom.)		
MHz	dB/100ft	
30	0.8	
50	1	
150	1.7	
220	2.1	
450	3.1	
900	4.7	
1500	6.1	
2000	7.2	

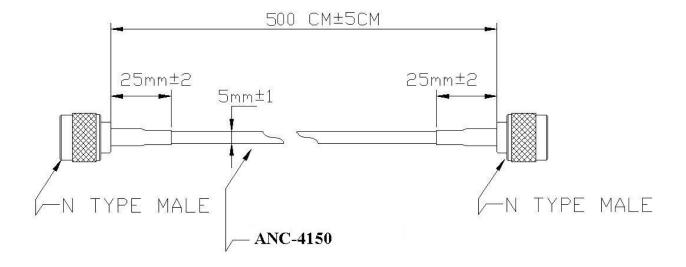




4/27/2009, 4:07 PM

Pwr 0 dBm

Electrical Specifications



CABLE TYPE CFD 400 MODEL NO. ANC-4150 IMPEDANE $50\Omega \pm 5\Omega$ LOSE <-2.0 dBi CABLE LENGTH 1M

CONNECTOR TYPE N MALE TO N MALE

Order Information ANC-4150: DDC 400 Series N MALE - N MALE-5m

Package Contents ANC-4150