

10Gbps SMF SFP-Plus Transceiver, 80km, 1550nm



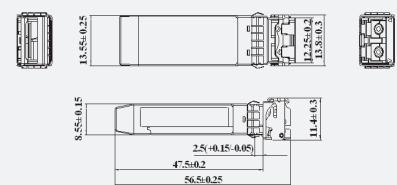
SFP-6181

H/W Version: 1

Key Features

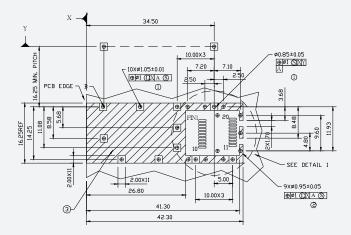
- Compliant with SFF8472 diagnostic monitoring interface Duplex LC connector
- Single power supply 3.3V
- Hot Pluggable
- Up to 80km transmission on SMF
- 1550nm EML laser and APD receiver
- Class 1 laser product complies with EN 60825-1

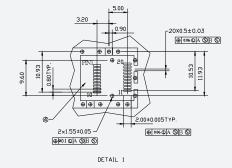
Dimensions



SFP host board mechanical layout

Unit: mm





LEGEND

1.PADS AND VIAS ARE CHASSIS GROUND 2.THROUGH HOLES, PLATING OPTIONAL 3.HATCHED AREA DENOTES COMPONENT AND TRACE KEEPOUT(EXCEPT CHASSIS GROUND) 4.AREA DENOTES COMPONENT KEEPOUT

(TRACES ALLOWED)

DIMENSIONS ARE IN MILLIMETERS

Technical Specifications

| Ordering Information | | | | | |
|----------------------|---------|--------------|----------|--|--|
| PART NUMBER | VOLTAGE | TEMPERATURE | Distance | | |
| SFP-6181 | 3.3V | 0°C to 70 °C | 80km | | |

| Diagnostics | | | | | | |
|----------------------------------|--------------|----------|------|-------------|--|--|
| Parameter | Range | Accuracy | Unit | Calibration | | |
| Internal Transceiver Temperature | 0 to 70 | ± 3 | °C | Internal | | |
| Internal Transceiver Voltage | 3.14 to 3.46 | ± 0.1 | V | Internal | | |
| Bias Current | 0 to 120 | ± 10% | mA | Internal | | |
| TX Power | 0 to +4 | ± 3 | dB | Internal | | |
| RX average Power | -23 to -10 | ± 3 | dB | Internal | | |

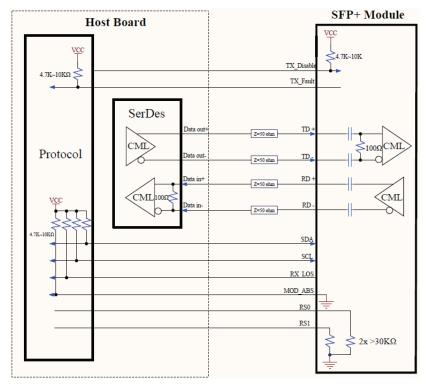
| Absolute Maximum Ratings | | | | | | |
|-----------------------------|--------|-----|-----|-------|------|--|
| PARAMETER | SYMBOL | MIN | MAX | UNITS | NOTE | |
| Storage Temperature | Ts | 0 | 70 | °C | | |
| Operating Relative Humidity | RH | 0 | 85 | % | | |
| Supply Voltage | Vcc | 0 | 3.6 | V | | |
| Input Voltage | Vin | 0 | Vcc | V | | |

| Recommended Operating Conditions | | | | | | |
|----------------------------------|-----------|------|------|-------|------|--|
| PARAMETER | SYMBOL | MIN | MAX | UNITS | NOTE | |
| Case operating Temperature | Тс | 0 | 70 | °C | | |
| Supply Voltage | Vcc | 3.14 | 3.46 | V | | |
| Supply Current | ITX + IRX | | 500 | mA | | |
| Power Consumption | Р | | 1.7 | W | | |

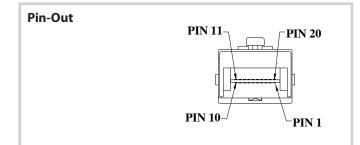
| Transmitter Electro | o-optical (| Chara | cteristi | ics _ | | |
|--|-------------|-------|----------|---------|--------------|---------|
| Vcc = 3.14 V to 3.46 V, Over Operating Case Temperature. | | | | | | |
| PARAMETER | SYMBOL | MIN | TYP. | MAX | UNITS | NOTE |
| Data Rate | В | | 10.3125 | | Gbps | |
| Output Optical Power | Pout | 0 | | +4.0 | dBm | |
| Extinction Ratio | ER | 8.2 | | | dB | |
| Center Wavelength | λc | 1530 | | 1565 | nm | |
| Spectrum Width | Δλ | | | 1 | nm | |
| Side mode Suppression ratio | SSRmin | 30 | | | dB | |
| Relative Intensity Noise | RIN | | | -128 | dB/Hz | |
| Optical Return Loss | ORL | 21 | | | dB | |
| Output Eye | | | | Complia | nt with IEEE | 802.3ae |
| Differential Input Impedance | Zd | | 100 | | Ω | |
| Differential Input Voltage Swing | VDIFF | 300 | | 1200 | mVpp | |
| Transmit Fault Output-Low | TX_FAULTL | 0.0 | | 0.5 | V | |
| Transmit Fault Output-High | TX_FAULTH | 2.4 | | Vcc | V | |
| TX_DISABLE Assert Time | t_off | | | 10 | μs | |
| TX_DISABLE Negate Time | t_on | | | 1 | ms | |
| Time to initialize, include reset of | | | | | | |
| TX_FAULT | t_init | | | 300 | ms | |
| TX_FAULT from fault to | | | | | | |
| assertion | t_fault | | | 100 | μs | |
| TX_DISABLE time to | | | | | | |
| start reset | t_reset | 10 | | | μs | |

| Vcc = 3.14 V to 3.46 V, Over Operating Case Temperature. | | | | | | |
|--|-----------|------|---------|------|-------|-------------------------|
| PARAMETER | SYMBO | MIN | TYP. | MAX | UNITS | NOTE |
| | L | | | | | |
| Data Rate | В | | 10.3125 | | Gbps | |
| Operating Center Wavelength | λc | 1530 | | 1565 | nm | |
| Optical Input Power-maximum | Pin | -7 | | | dBm | BER < 10 ⁻¹² |
| Receiver Sensitivity@10.3125Gbps | PIN | | | -23 | dBm | BER < 10 ⁻¹² |
| Receiver Sensitivity with 80km | | | | | | |
| fiber@10.3125G | PIN_fiber | | | -20 | dBm | $BER < 10^{-12}$ |
| Loss of Signal-Asserted | PA | -38 | | | dBm | |
| Loss of Signal-Deasserted | PD | | | -25 | dBm | |
| Differential Output Impedance | Zd | | 100 | | Ω | |
| Differential Output Voltage | VDIFF | 350 | | 700 | mVpp | |
| Receiver Loss of Signal Output | RX_LO | | | | | |
| Voltage-Low | SL | 0 | | 0.5 | V | |
| Receiver Loss of Signal Output | RX_LO | | | | | |
| Voltage-High | Sн | 2.4 | | Vcc | V | |
| Receiver Loss of Signal | | | | | | |
| Assert Time (off to on) | tA,RX_LOS | | | 100 | μs | |
| Receiver Loss of Signal | | | | | | |
| Assert Time (on to off) | tD,RX_LOS | | | 100 | μs | |

Recommended Interface Circuit



Pin Assignment



| Pin | Signal Name | Description |
|-----|-------------|---|
| 1 | Tgnd | Transmit Ground |
| 2 | TX_FAULT | Transmit Fault |
| 3 | TX_DISABLE | Transmit Disable |
| 4 | MOD_DEF (2) | SDA Serial Data Signal |
| 5 | MOD_DEF (1) | SCL Serial Clock Signal |
| 6 | MOD_DEF (0) | TTL Low |
| 7 | RS0 | RX Rate Select, No function implemented |
| 8 | RX_LOS | Receiver Loss of Signal, TTL High, open collector |
| 9 | RS1 | TX Rate Select, No function implemented |
| 10 | Rgnd | Receiver Ground |
| 11 | Rgnd | Receiver Ground |
| 12 | RX- | Receive Data out Bar, ac coupled |
| 13 | RX+ | Receive Data out, ac coupled |
| 14 | Rgnd | Receiver Ground |
| 15 | Vccr | Receiver Power Supply |
| 16 | Vсст | Transmitter Power Supply |
| 17 | Tgnd | Transmitter Ground |
| 18 | TX+ | Transmit Data in, ac coupled |
| 19 | TX- | Transmit Data in Bar, ac coupled |
| 20 | Tgnd | Transmitter Ground |
| | | |

Order Information

SFP-6181: 10Gbps SMF SFP-Plus Transceiver, 80km, 1550nm

Package Contents SFP Plus Transceiver

All mentioned brand names are registered trademarks and property of their owners. Technical specifications are subject to change without notice.

© Copyright Digital Data Communications GmbH. All Rights Reserved.